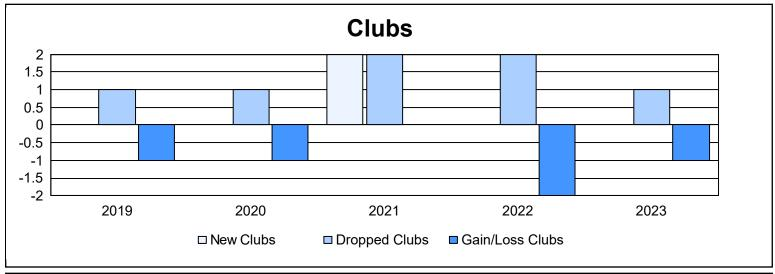
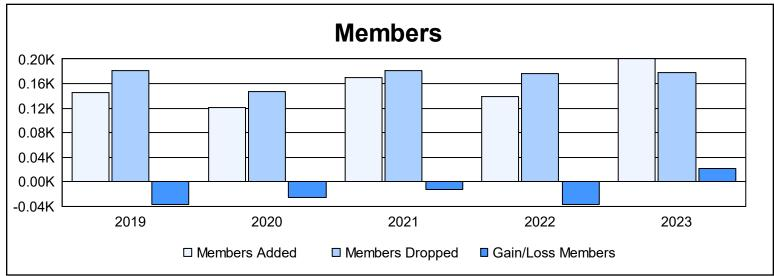
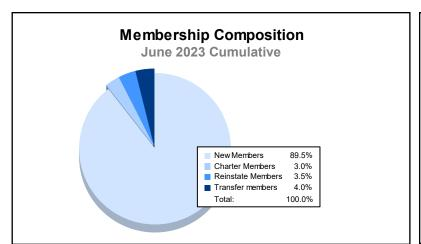
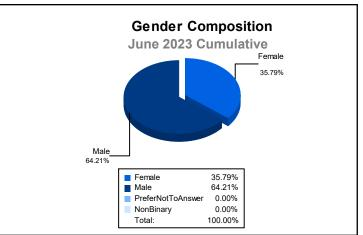
District 5M 5 As of June 2023 Cumulative

Year	New Clubs	Dropped Clubs	Gain/ Loss Clubs	New Members	Charter Members	Reinstate Members	Transfer Members	Total Member Added	Total Members Dropped	Gain/ Loss Members
2018-2019	0	1	-1	118	4	6	17	145	182	-37
2019-2020	0	1	-1	108	2	5	6	121	147	-26
2020-2021	2	2	0	104	57	5	3	169	181	-12
2021-2022	0	2	-2	132	0	3	4	139	176	-37
2022-2023	0	1	-1	179	6	7	8	200	178	22
Average	0	1	-1	128	14	5	8	155	173	-18









MBR0065 Page 2 of 2 9/8/2023 4:12:29PM